



# QC BASIC SET

#500-526 • INSTRUCTIONS

Includes: MicroBlock XL® w/ Jura Master Jaws, Small Vise Base, Jura Must Have 5 mm Hex Key, Organizer, Horizontal Inside Ring Holder, Vertical Inside Ring Holder, 10 Plastic Collets, Flat Clamps with Groove

#### **MASTER JAWS**


INSTRUCTIONS

### Instructions apply to the following product(s):



#### Removal of Original MicroBlock® Jaws

Skip to **Installation of Master Jaws** unless you need to remove original MicroBlock jaws from a previously purchased vise.





#### **IMPORTANT NOTE:**


The MicroBlock® and MicroBlock® XL Jura by GRS sets include a pair of Master Jaws instead of the original jaws with pin holes.

Skip to **Installation of Master Jaws** unless you need to remove original MicroBlock jaws from a previously purchased vise.

Products that include Master Jaws instead of original MicroBlock jaws: #500-508, #500-510, #500-517, #500-526, #500-527

#### **Installation of Master Jaws**





<sup>✓</sup>Included with this set.

<sup>♦</sup> Not included with this set. Available separately.

Microblock® XL shown with Jura Master Jaws #500-018 (See instructions for installation on pg 2).

# FIG.1 Insert hex key and rotate to lock or unlock vise crown rotation.

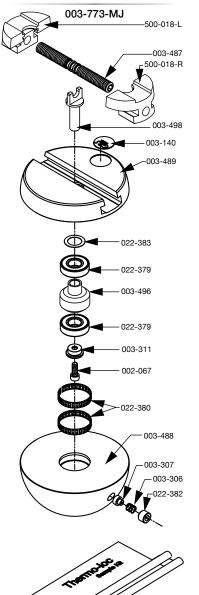
# FIG.2 Insert hex key into either end of jaw screw and rotate to open jaws and close jaws.

PART #	DESCRIPTION	QTY
002-067	SHCS, #10-32 X .50" BLK	1
003-140	LABEL, GRS	1
003-306	BRAKE AND DRAG SPRING	1
003-307	BRAKE ELEMENT FOR MICROBLOCK VISE	1
003-311	BEARING RETAINER FOR MICROBLOCK VISE	1
003-496	BEARING SPACER BRAKE ROTOR MICROBLOCK	1
003-498	YOKE TO SUPPORT AND CENTER JAW SCREW	1
003-487	JAW SCREW FOR MICROBLOCK XL VISE	1
003-488	416 STAINLESS STEEL MICROBLOCK XL BALL BASE FOR MEDIUM VISE	1
003-489	CROWN FOR MICROBLOCK XL VISE	1
003-679	THERMO-LOC SAMPLE KIT	1
022-379	R8 SHIELDED BEARING	2
022-380	TOLERANCE RING	2
022-382	FLAT NOSE SET SCREW	1
022-383	.015 X .513 X .750 SS SHIM WASHER	1

#### MICROBLOCK® XL

W/ MASTER JAWS

INSTRUCTIONS AND PARTS LIST



003-679

# SEATED QC FIXTURES

INSTRUCTIONS

## Instructions apply to the following product(s):























#### **Fixture Attachment**







BOTTOM

SIDE

**ANGLE** 

#### **Master Jaw Seat**





#### **Fixture Installation**






- ✓Included with this set.
- ♦Not included with this set. Available separately.



#### INSIDE RING HOLDER SCREW SET

INSTRUCTIONS




Instructions apply to the following product(s):











# ROUND-BASE QC FIXTURES

INSTRUCTIONS

### Instructions apply to the following product(s):





#### **Fixture Attachment**







BOTTOM


SIDE

**ANGLE** 

#### **Fixture Installation**







<sup>✓</sup>Included with this set.

<sup>♦</sup>Not included with this set. Available separately.



502-002

# VERTICAL RING HOLDER

INSTRUCTIONS

Instructions apply to the following product(s):

















#### **ORGANIZERS WITH TAPE ATTACHMENT**


INSTRUCTIONS

# FIG.1

#### Instructions apply to the following product(s):



Clean organizer back and bench surface with isopropyl alcohol according to manufacturer's instructions.





500-523

502-034



500-524

502-045




















- √Included with this set.
- ♦ Not included with this set. Available separately.